





EXECUTIVE SUMMARY

TÜRKİYE HAS A GROWING MACHINERY INDUSTRY OFFERING OPPORTUNITIES IN MANY AREAS...





FAVORABLE INVESTMENT ENVIRONMENT

- Strong macroeconomic growth with increasing income per capita and a bourgeoning middle class
- Favorable demographics with a dynamic, young, and skilled labor force supporting the industry
- Cost-competitive labor and energy prices
- Strong government support through manufacturing and R&D incentives



STRONG INTERNATIONAL **PRESENCE**

- Global machinery companies are present in Türkiye with significant manufacturing activities, using Türkiye as a hub to access regional markets
- Successful partnerships with local companies to grow in the region, capitalizing on locals' experience and networks



LUCRATIVE OPPORTUNITIES IN SUB-SECTORS

World-scale domestic demand and robust industrial base offer ample opportunities in agricultural machinery, construction & mining machinery, energy equipment such as electric motors & turbines, food processing & packaging machinery, HVAC, lifting & handling equipment, metalworking & machine tooling, pumps & compressors, textile machinery



ROBUST GROWTH IN THE SECTOR

- The Turkish machinery industry has exhibited strong growth; approx. 8% CAGR over the last five years.
- The Turkish machinery market is ranked 3rd largest sector in the Turkish manufacturing industry.
- Customer industries, such as plastic & rubber, automotive, construction, textiles, and electrical machinery are robustly growing and therefore further supporting the growth of the machinery sector
- Export opportunities due to Türkiye's proximity to regional markets

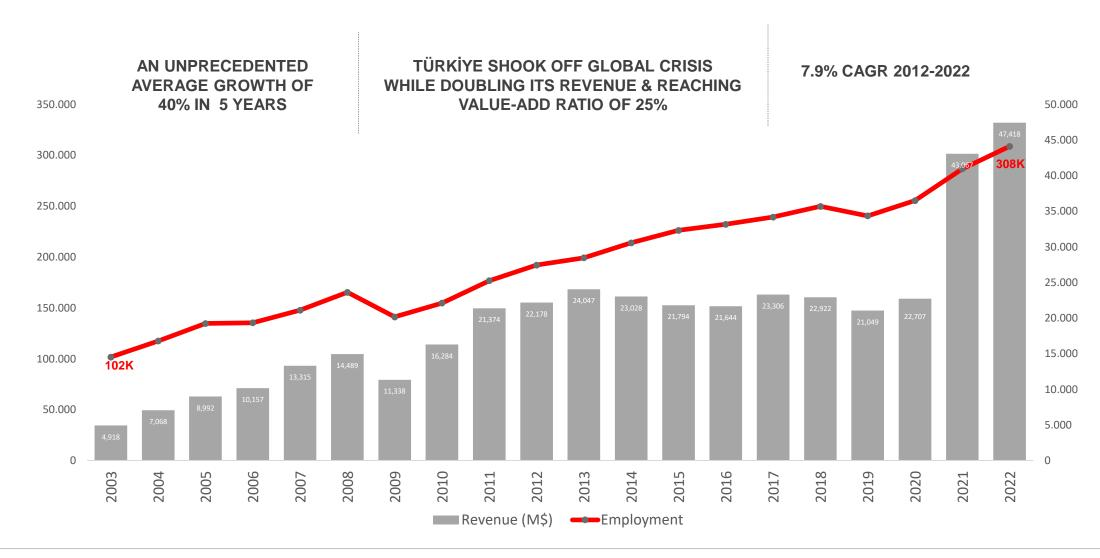




TURKISH MACHINERY INDUSTRY

TURKISH MACHINERY SECTOR HAS MORE THAN **QUADRUPLED ITS REVENUES TO USD 47 BILLION AND** DOUBLED ITS WORKFORCE TO 300K OVER THE PAST DECADE





END-USE INDUSTRIES

SUSTAINABILITY OF GROWTH IN CUSTOMER INDUSTRIES DRIVING TÜRKİYE'S MACHINERY INDUSTRY...



CAGR 2009-2022



2nd largest plastics producer after Germany in Europe

3.8%

6th largest clothing supplier in the world, 3rd largest clothing supplier to Europe

5.5%

5th largest electricity market in Europe – with 88.5 GW of installed capacity

FOOD & **BEVERAGES** 2.3%

Largest sector in Türkiye with a USD 70 billion production

AUTOMOTIVE 5.3%

15th largest automotive manufacturer globally, producing over 1 million vehicles

ELECTRICAL EQUIPMENT 4.2%

Largest TV and white goods manufacturer in Europe

AGRICULTURE 10.4

7th largest agricultural producer in the world

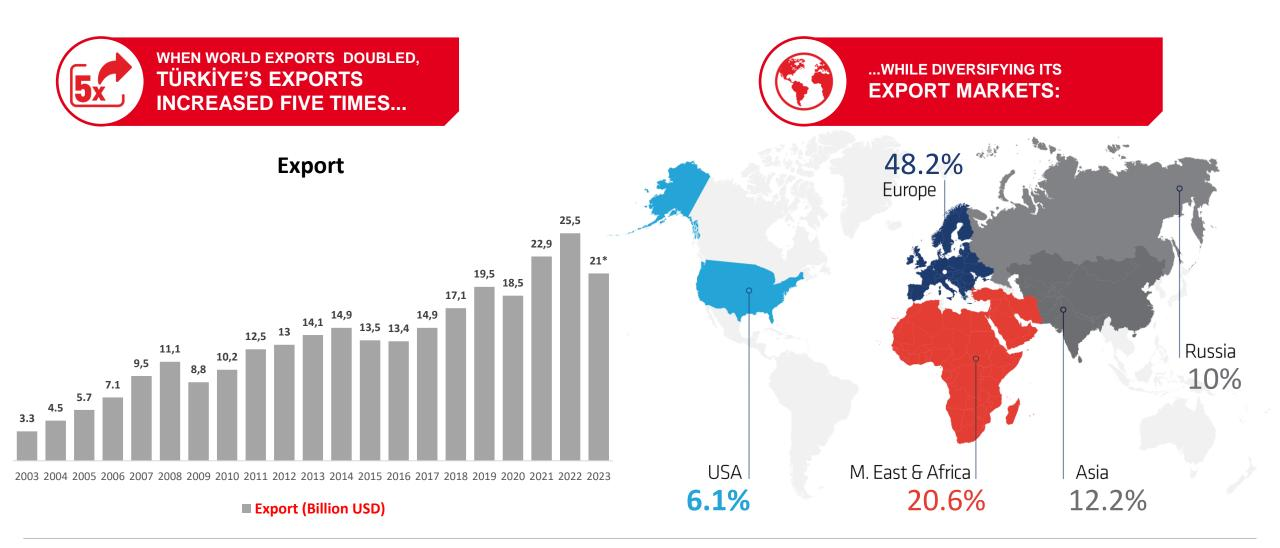
1.4%

650K+ dwelling units built per year

FOREIGN TRADE

TÜRKİYE'S EXPORTS HAVE GROWN FIVE TIMES SINCE 2003, MAKING IT ONE OF THE TOP PERFORMERS IN GLOBAL MACHINERY TRADE

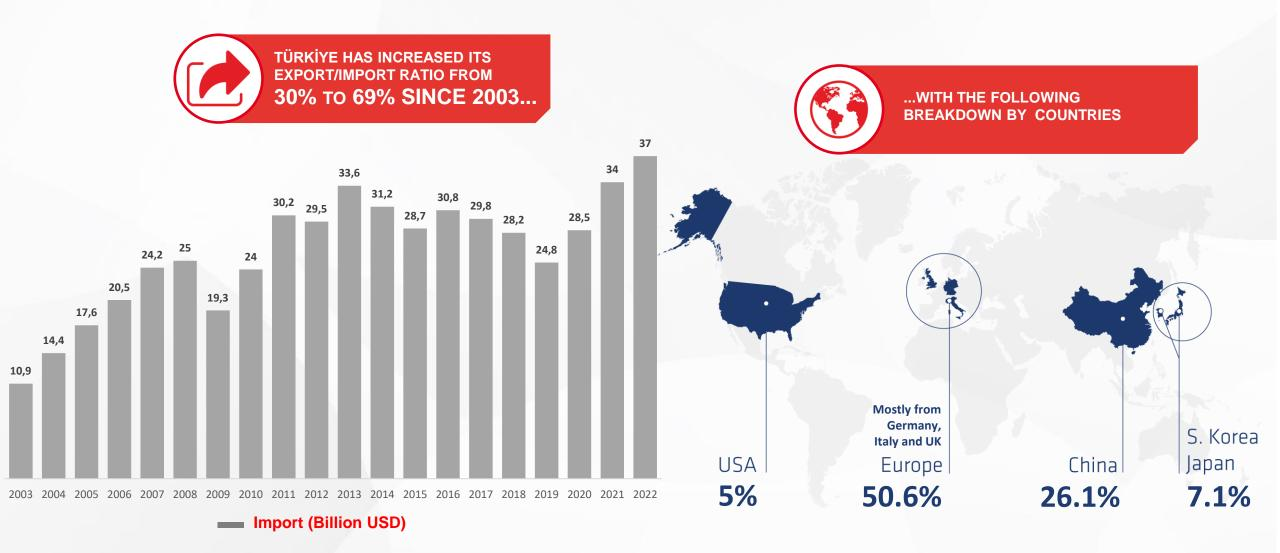




FOREIGN TRADE

TÜRKİYE HAS ALMOST TRIPLED ITS IMPORTS TO **USD 28 BILLION AND NOW IS THE 24TH LARGEST** IMPORTER IN THE WORLD





PROXIMITY TO KEY MARKETS

TÜRKİYE IS WELL CONNECTED WITH THE REGION THROUGH CUSTOMS UNION WITH THE EU AND FREE TRADE AGREEMENTS WITH 23 COUNTRIES



TÜRKİYE

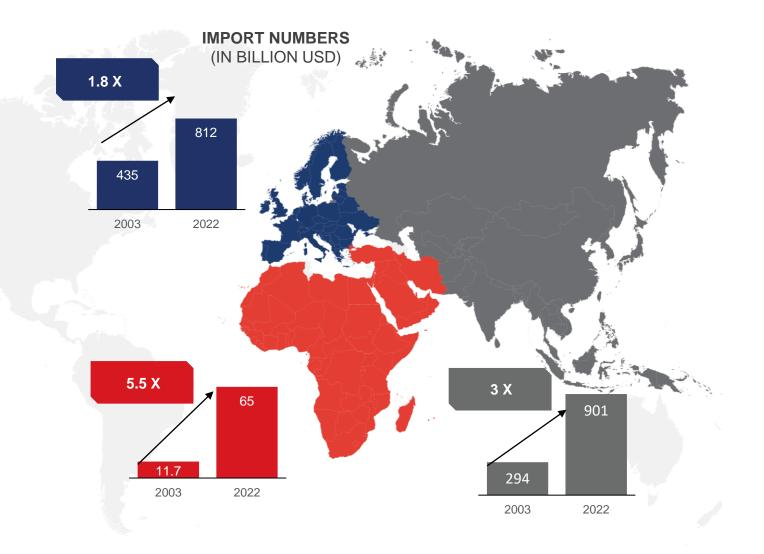
HAS GEOGRAPHICAL PROXIMITY TO SOME OF THE

HIGHEST-GROWTH MARKETS

IN MACHINERY AND IS CONVENIENTLY **POSITIONED AS A**

MANAGING AND **MANUFACTURING HUB**





MAJOR PLAYERS

THERE ARE OVER 21K COMPANIES IN TURKISH MACHINERY SECTOR WHERE BOTH LOCAL AND INTERNATIONAL **PLAYERS ARE ACTIVE**



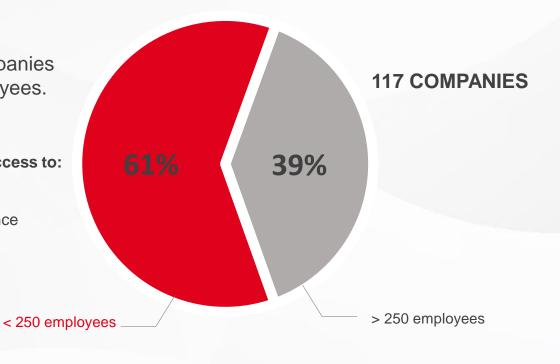


61% OF MACHINERY **REVENUE IS MADE BY SMALL AND MEDIUM ENTERPRISES**

77% of the companies have <10 employees.

Growth requires access to:

- Market
- Technology
- International finance



10 OF THE LARGEST 25 PLAYERS ARE INTERNATIONAL & EXPORT **RATE IS 40% ON AVERAGE**

> 40% **EXPORT ON AVERAGE**































































AGENDA

1 Executive Summary

2 Turkish Machinery Industry Outlook

Growth Drivers in Türkiye

4 Opportunities in Turkish Machinery Industry

5 Success Stories

GROWTH DRIVERS IN TÜRKİYE



ROBUST ECONOMY

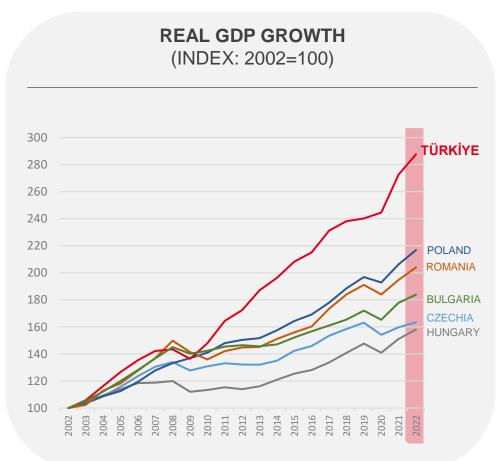


11th largest economy in the World

RANKING OF ECONOMIES BY GDP AT PPP

		2003			2019			2022
1.	=	USA	1.		CHINA	1.		CHINA
2.		CHINA	2.	#	USA	2.	<u></u>	USA
3.	•	JAPAN	3.	<u> </u>	INDIA	3.	•	INDİA
4.		GERMANY	4.	•	JAPAN	4.	•	JAPAN
5.	0	INDIA	5.		GERMANY	5.		GERMANY
6.		RUSSIA	6.		RUSSIA	6.		RUSSIA
7.		FRANCE	7.		INDONESIA	7.		INDONESIA
8.	M N	UK	8.	(S)	BRAZIL	8.	(S)	BRAZIL
9.		BRAZIL	9.	A N	UK	9.		UK
10.	()	ITALY	10.		FRANCE	10.		FRANCE
11.	(3)	MEXICO	11.	(3)	MEXICO	11.	3	TÜRKİYE
12.		INDONESIA	12.	()	ITALY	12.	()	ITALY
13.	盡	SPAIN	13.	3	TÜRKİYE	13.	(3)	MEXICO
14.	(+)	CANADA /	14.		S.KOREA	14.	(e)	KOREA
15.		S.KOREA	15.	盡	SPAIN	15.	(+)	CANADA
16.	5593	S.ARABIA	16.	(+)	CANADA	16.	撤	SPAIN
17.	•	IRAN /	17.	53931	S.ARABIA	17.	SERIE	S.ARABIA
18.	(3)	TÜRKİYE/	18.	•	IRAN	18.		EGYPT





Source: TurkStat, IMF, PPP: Purchasing Power Parity,

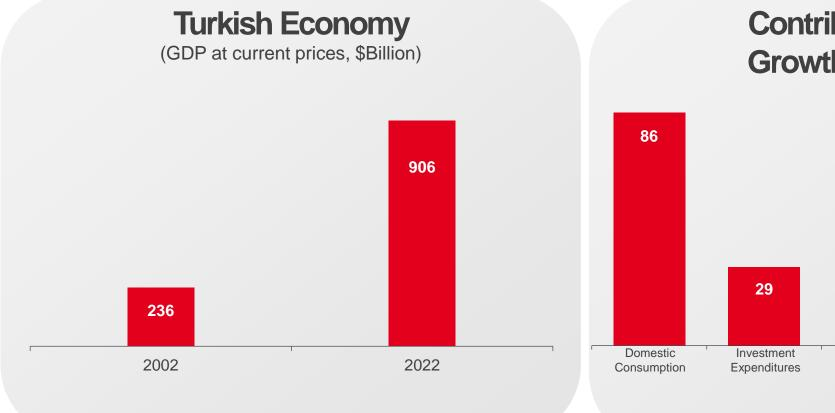
ROBUST ECONOMY

TRIPLING SIZE OF THE ECONOMY OVER THE PAST 20 YEARS



The Turkish economy has more than tripled over the past 20 years and shows promises to maintain on the growing trend

Robust domestic market and entrepreneurial private sector spurred investments and exports



Contribution to GDP Growth 2002-2022 (%) 26 **Exports** -20 -21 Stocks Imports

DOMESTIC MARKET

IMPRESSIVE ECONOMIC GROWTH LEADING TO A SIZEBLE MIDDLE CLASS WITH INCREASING PURCHASING POWER



Income per capita


(GDP per capita, current prices at purchasing power parity)

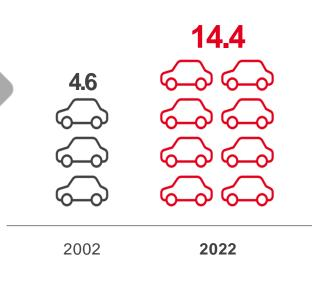
Passenger Car Stock

(millions)

Domestic Air Passenger Traffic

(millions)





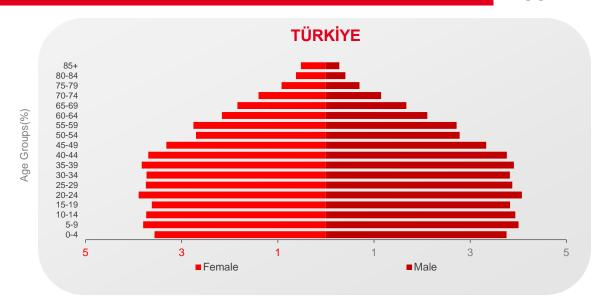


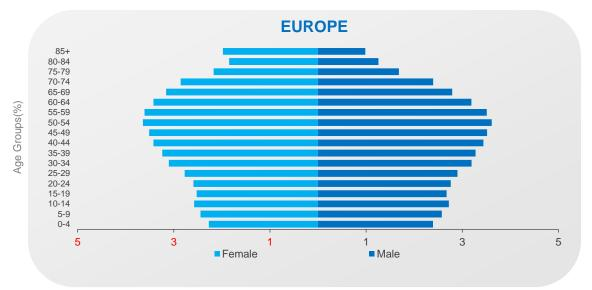
invest.gov.tr | 14 Source: TurkStat, Ministry of Transport and Infrastructure and IMF

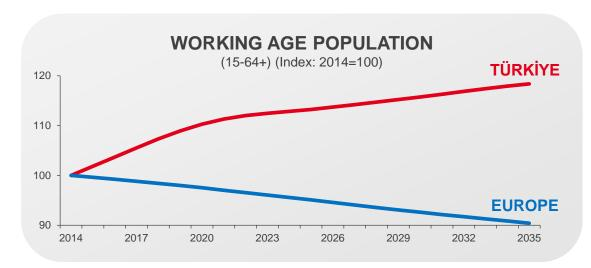
FAVORABLE DEMOGRAPHICS

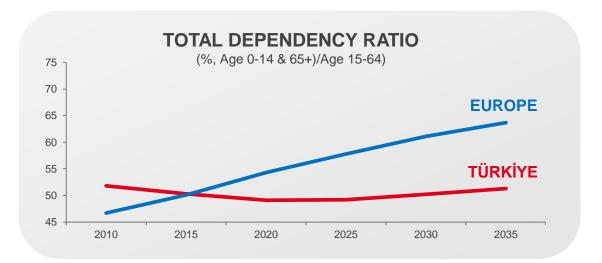
HALF OF POPULATION UNDER AGE OF 33.5, CREATING DYNAMIC LABOR FORCE AND FOSTERING FISCAL DISCIPLINE











Source: Turkstat, Eurostat, UN, 2019

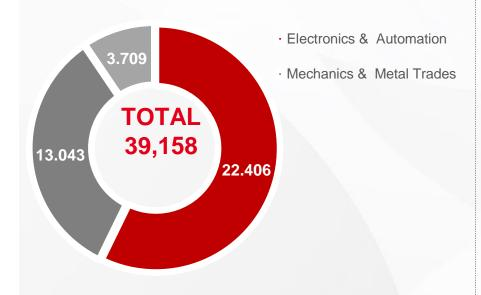
SKILLED & COST-COMPETITIVE LABOR FORCE

TÜRKİYE'S EDUCATION SYSTEM UPGRADED TO SUPPORT A SKILLED LABOR POOL



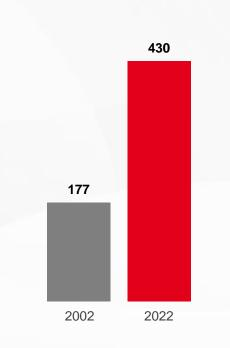
ANNUAL NUMBER OF UNIVERSITY **GRADS IN MECHANICAL FIELDS**

(2022-2023)

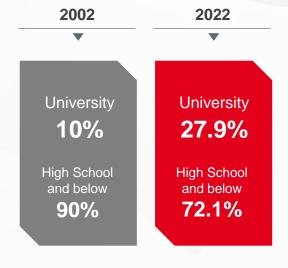


NUMBER OF GRADS FROM VOCATIONAL & TECHNICAL HIGH SCHOOLS

(in thousands)



LABOR FORCE BY **EDUCATION LEVEL**

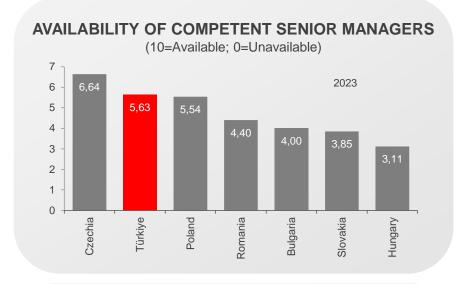


SKILLED AND COMPETITIVE LABOR FORCE

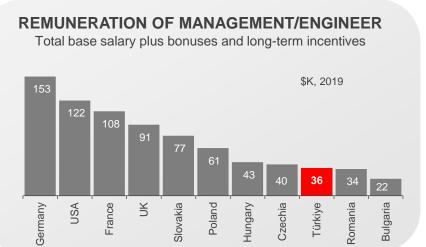
UPGRADED EDUCATION SYSTEM TO ENABLE A SKILLED LABOR POOL AND ADDRESS **BUSINESS REQUIREMENTS**









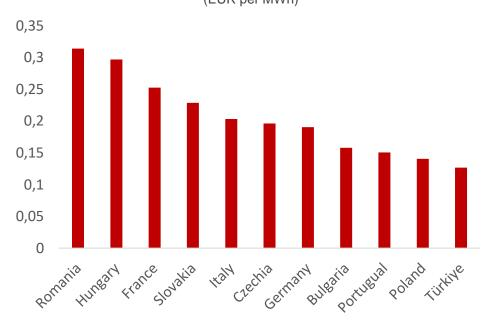


COMPETITIVE ENERGY PRICES

ELECTRICITY AND NATURAL GAS PRICES IN TÜRKİYE HAVE BEEN COST-COMPETITIVE IN COMPARISON WITH THE EU



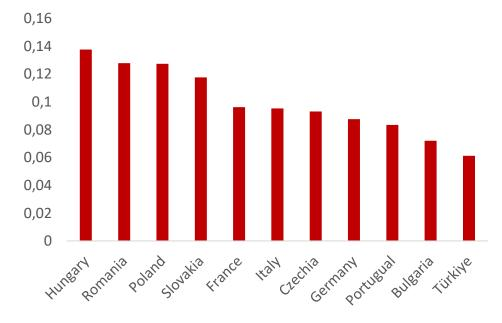
Electricity Prices for Non-Household Consumers, S1 2023 (EUR per MWh)



■ All Taxes and Levies Include

Gas Prices for Non-Household Consumers, S1 2023

(EUR per kWh)



■ All Taxes and Levies Include

INCENTIVES

MACHINERY & EQUIPMENT MANUFACTURING INVESTMENTS ARE ABLE TO BENEFIT FROM "MEDIUM-HIGH TECH INCENTIVES"





MAIN INCENTIVE ITEMS

- VAT Exemption for Machinery
- VAT Exemption for Construction#
- Customs Duty Exemption
- Corporate Tax Reduction of 15-55% of investment expenditures depending on the investment location
- Social Security Premium Support (Employer's Share) for 2-12 years depending on the investment location
- Land Allocation
- Interest Rate Support^{##} in the amount of TRY 1 to 1.8M depending on the investment location



	Incentive Schemes								
Incentive Items	General Incentives	Regional Incentives	Medium-High Tech Incentives	Priority Incentives	Strategic Incentives	Project Based Incentives			
VAT Exemption	✓	1	✓	✓	✓	1			
VAT Refund	✓	1	✓	✓	✓	✓			
Customs Duty Exemption	1	✓	✓	1	✓	✓			
Corporate Tax Reduction		✓	✓	✓	✓	✓			
Social Security Premium Support (Employer's Share)		1	✓	1	✓	1			
Income Tax Withholding Support *		✓	✓	1	✓	1			
Social Security Premium Support (Employee's Share) *		✓	✓	✓	1	✓			
Land Allocation		✓	✓	✓	✓	1			
Interest Rate Support		✓	✓	√	✓	1			
Qualified Employee Support						1			
Energy Support						1			
Purchasing Guarantee						✓			
Cashback Support						1			

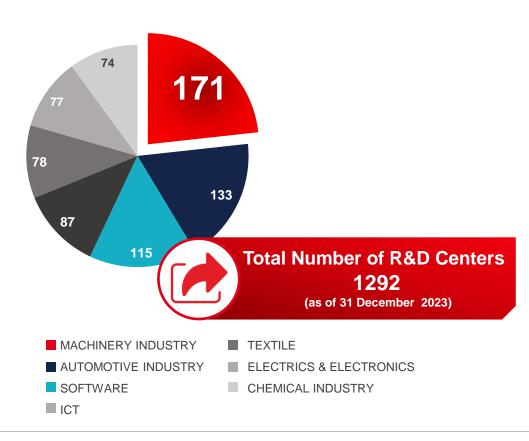
^{*} In regional incentive scheme, Income Tax Withholding Support and Social Security Premium Support (Employee's Share) are only for Region 6. They are also included in Strategic and Project Based Incentives.

^{**} Medium-High Tech Incentives are Region 4 incentives and Priority Incentives are Region 5 incentives. Rate of the support items is higher in better incentive schemes like Strategic and Project Based Incentives.

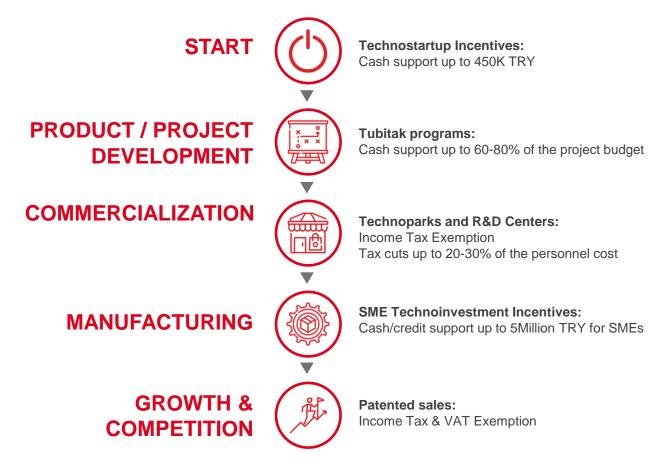
EXCLUSIVE INCENTIVES INCLUDE SUPPORT FOR TECH ENTREPRENEURS TO CREATE INNOVATIVE HIGH VALUE-ADDED ACTIVITY, WHICH ARE KEY TO CATCHING UP WITH THE NEW INDUSTRIAL REVOLUTION



BREAKDOWN OF R&D CENTERS BY SECTOR



INCENTIVES THROUGH INNOVATION LIFECYCLE



Source: Ministry of Industry and Technology Report 2022

INCENTIVES - HAMLE

HAMLE; TECH-DRIVEN INDUSTRY INITIATIVE





Tech-Driven Industry Initiative has been launched in 2019



Complete support for high-valueadded, medium-high tech and high-tech products manufactured in certain sectors with local resources and capabilities Machinery, Computer, Electronics, Chemicals etc.



R&D incentives, KOSGEB incentives and investment incentives will be given through a single platform / www.hamle.gov.tr



Support will be provided for the products throughout the entire process, from the concept phase to marketing.



The investments supported in the program shall receive strategic investment incentives.



Investments exceeding TRY 50 million will qualify for projectbased investment incentives



The Ministry of Industry and Technology will establish schedules as part of investor calls for each sector.



Application Process in 3 Stage Stage 1 PRE APPLICATION (1 MONTH) **Stage 2 DETAILED APPLICATION** (3 MONTHS) Stage 3 FINAL DECISION (1 MONTH)



The purchasing guarantee mechanism will also operate in projects where the state is the buyer

DIGITAL MANUFACTURING

TO FURTHER VALUE-ADDED MANUFACTURING,







269+MEMBERS **LOCAL & INTERNATIONAL PLAYERS**





B/S/H/



















HITACHI







SIEMENS

THE METAL INDUSTRY ESTABLISHED A STATE-OF-THE-ART DIGITAL & GREEN TRANSFORMATION AND CAPABILITY BUILDING CENTER.



A technology centre that brings the latest disruptive technologies of **Industry 4.0**;

- Create an ecosystem
- Set the aspiration for future industrial development of members in an innovative environment
- Execute digital and sustainability maturity assessments and roadmaps for the deployment of digital and green transformation
- Develop capabilities to accelerate transformation and reach full industrial potential



- **Building Artificial Intelligence Laboratory**
- As an official Turcorn 100 Program Partner support Turkish startups



DIGITAL FACTORY

An end-to-end integrated infrastructure and is supported entirely by 5G technology.

10.000 m² CENTER 2 production lines covering 160+ use cases on discrete manufacturing & continuous process +50 sustainability use cases



MATURITY ASSESSMENTS

Developed with a network of leading tech companies and recognized by WEF.

250+ companies in 12 different sectors (Automotive, White Goods, Textile, Cement, Chemistry, Food, Oil and Gas etc.).



TRAINING AND DEVELOPMENT

Data science, applied training in the digital factory, digital transformation strategies, IoT for field team members, etc.

CORE PARTNERS McKinsey&Company **Fraunhofer Microsoft**



ECOSYSTEM AND ENTREPRENEURSHIP

Bringing together +50 global and regional best solution partners.

> Represented Türkiye in the WEF (World Economic Forum) Fourth **Industrial Revolution** Centers Network.

Source: Employers' Association of Metal Industries https://www.mext.org.tr

DIGITAL MANUFACTURING

TO IMPROVE THE RESEARCH AND DEVELOPMENT CAPACITY AND COLLABORATION BETWEEN ACADEMIA AND INDUSTRY METU DTX IS ESTABLISHED





METU DTX is to increase the competitiveness and EU value chain integration of Turkish manufacturing industry through solution focused R&D projects on smart products and digitalized processes.



laboratories;

The main elements of digital transformation will be implemented at the METU DTX such as;

Artificial intelligence

- Collaborative robots
- Augmented/virtual reality
- Cybersecurity
- Horizontal-vertical integration
- Additive manufacturing applications

Artificial Intelligence, Big Data Analytics And Cloud Computing

The Center will provide services to companies through three

- Smart and Flexible Manufacturing Systems
- Virtual and Augmented Reality



ARTIFICIAL INTELLIGENCE. **BIG DATA ANALYTICS AND CLOUD COMPUTING**

Artificial intelligence and machine learning algorithms necessary for smart devices and products will be developed



SMART AND FLEXIBLE MANUFACTURING SYSTEMS

Modular flexible manufacturing cells will be created according to the needs of the industry.



VIRTUAL AND AUGMENTED REALITY

Research will be conducted in virtual and augmented reality environments in the fields of design, manufacturing, assembly, maintenance, repair, and training.





STAKEHOLDERS



ODTU-TEKNOKENT







AGENDA

1 Executive Summary

2 Turkish Machinery Industry Outlook

Growth Drivers in Türkiye

Opportunities in Turkish Machinery Industry

5 Success Stories

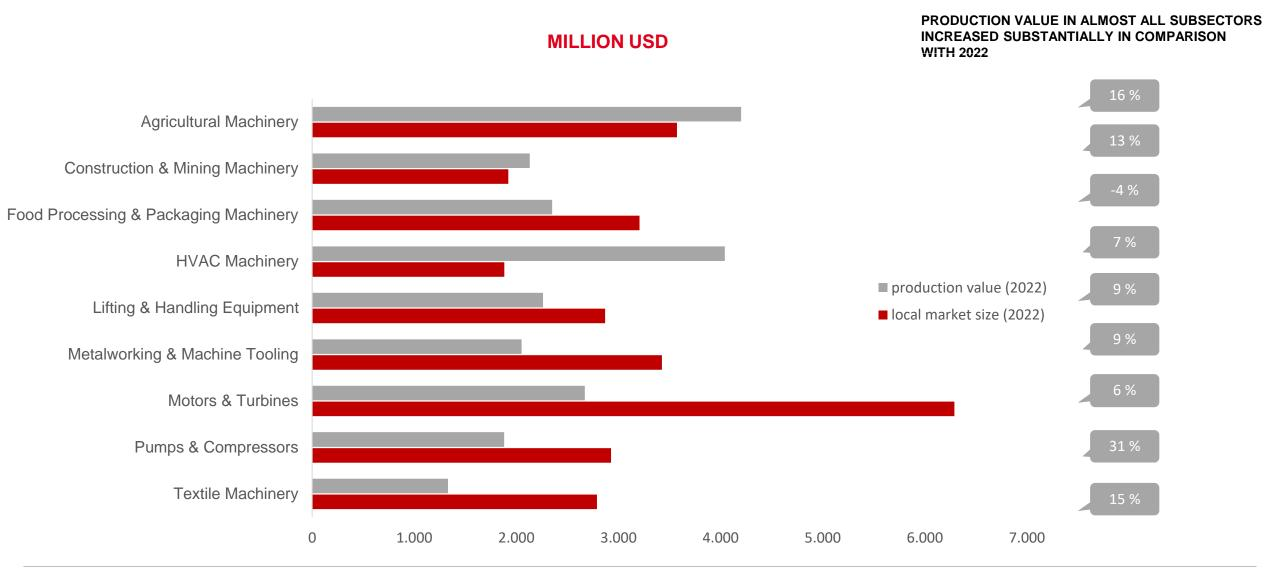
OPPORTUNITIES IN TURKISH MACHINERY INDUSTRY



OPPORTUNITIES IN SUB-SECTORS

TÜRKİYE OFFERS SOLID FUNDAMENTALS TO MAKE PROFITABLE INVESTMENTS IN THE **MACHINERY SUB-SECTORS**





AGRICULTURAL MACHINERY

TÜRKİYE'S AGRICULTURAL MACHINERY MARKET HAS REACHED USD 3.6 BILLION IN 2022 - 4TH IN THE WORLD



KEY FACTS



At the beginning of 2000, exports stood at 70 million dollars, increasing to 1.5 billion dollars in 2022.



Robust industrial base - over 10% share in Europe's production with over 83K units in 2022.



Strong local market with 67K units in 2022 largest tractor sales in Europe, 4th in the world, 75% of the local market supplied by local players



Agricultural machinery manufacturing ecosystem with local and international players with a total of 21K employees



Agricultural Machinery in Türkiye stands out as one of the prominent industries among the 22 national machinery sub-segments, primarily due to its substantial production value.

Some of the major investment areas needed by the sector are:

- Self-propelled harvesters (Combine, cotton harvester, beet harvester, etc.
- Self-propelled sprayers
- Self-propelled loaders
- Machinery, hardware (equipment) and software for smart agriculture
- High-capacity harvesters
- Milking facilities, milking robots, related software
- Circular and linear motion irrigation systems





LARGEST COUNTRY IN EUROPE IN TERMS OF AGRICULTURAL **ECONOMY (2022)**



LARGEST COUNTRY IN THE WIN TERMS OF AGRICULTURAL **ECONOMY (2022)**





















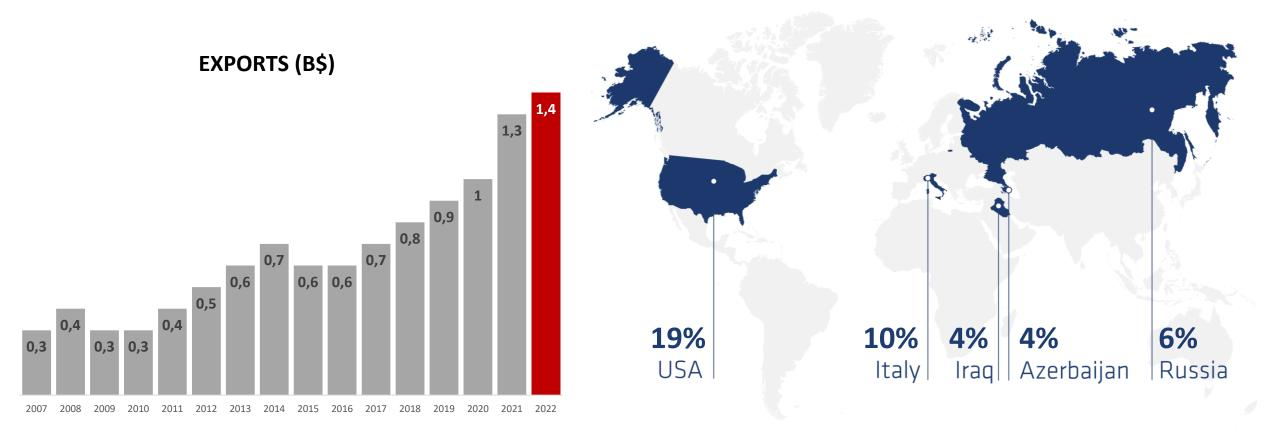


AGRICULTURAL MACHINERY

TÜRKİYE'S AGRICULTURAL MACHINERY **EXPORTS ALMOST QUADRUPLED IN 10 YEARS**



TOP 5 EXPORT COUNTRIES









② SAME DEUTZ-FAHR TAFE 単 にいりった。 TürkTraktör















CONSTRUCTION & MINING MACHINERY

TÜRKİYE'S CONSTRUCTION MACHINERY **EXPORT HAS REACHED USD 2 BILLION IN 2022**



KEY FACTS



Strong local market - 3rd largest growth in the world after China and India for the last eight years



Local and international companies are present - local market supplied by 35% local production and 65% import



Europe's 7th largest manufacturing base with key actors, USD 1.92 million local market and USD 2 billion of exports in 2022



A robust and international supplier base: The construction machinery industry in Türkiye can leverage the well-established supplier network of the automotive manufacturing industry. Türkiye, serving as a European manufacturing hub, has achieved a production volume of 1.3 million units.



Local demand driven by public infrastructure and urbanization projects - opportunity for smaller sized construction machinery



Access to international markets facilitated by Turkish construction companies: With 40 contractors listed in the ENR250







































CONSTRUCTION & MINING MACHINERY

TÜRKİYE INVESTED USD 100 BILLION TO INFRASTRUCTURE PROJECTS IN THE LAST 5 YEARS











ANOTHER **USD 100 BILLION €**IS EXPECTED IN NEXT 5 YEARS*













*Source: Ministry of Transport and Infrastructure 29

ENERGY EQUIPMENT

TÜRKİYE'S ENERGY EQUIPMENT (ELECTRIC **MOTORS & TURBINES) MARKET HAS REACHED USD 6.2 BILLION IN 2022**



KEY FACTS



6th largest electricity market in Europe with more than 100 GW



In Türkiye, net demand stems from industrial production, constituting 44% of the total demand in 2022. This sector has experienced a significant 15% growth since 2018.



7th in the Europe in wind energy capacity



Opportunities in production of wind/hydro/steam turbines and generators

Total Installed Capacity 11 GW total as of July 2022 Almost 300 operational wind energy plants

Over 100 wind equipment manufacturers Türkiye has many operational facilities, making it the fifth-largest wind turbine component producer in Europe.



geothermal and biomass power plants by 2035. 1.7GW geothermal & 2.2GW biomass



GEOTHERMAL & BIOMASS 8.6GW total as of July 2022

Wind and solar power will remain the drivers of renewables growth in Türkiye.

National Energy Plan: 52.9 GW projected solar energy capacity by 2035.

SOLAR

USD 1.8 billion of electric motor & generator imports in 2022 - mostly



ELECTRIC MOTOR

Once completed, the plant will fulfill about

USD 16 billion of products & service sales



NUCLEAR

10GW lignite, 8.8GW imported coal

18.5GW new capacity for lignite to be developed via PPAs

Lignite power projects are supported via capacity payments, PPAs and tax cuts



COAL

32GW total as of July 2022

8th in the world global capacity



HYDRO

FOOD PROCESSING & PACKAGING MACHINERY

TÜRKİYE'S FOOD PROCESSING & PACKAGING MACHINERY MARKET HAS **REACHED USD 3.2 BILLION IN 2022**



KEY FACTS



Strong industrial base with a production value of USD 2.3 billion clustered in Istanbul, Konya, Ankara, Gaziantep and Izmir

TÜRKİYE'S FOOD PROCESSING & PACKAGING

MACHINERY EXPORTS ALMOST QUADRUPLED IN 10 YEARS



Demand driven by the strong packaged food and beverages market in Türkiye - USD 23 billion export in 2022



In 2022, imports to Türkiye amounted to USD 1.1 billion, with a focus on machinery for the industrial preparation of food or drink, and equipment for material treatment through heat exchange and machinery for water filtering or purification.

Türkiye is a manufacturing base for international food giants like Unilever, Kraft, Nestle, Danone, Ferrero with over 15K employees

...WHERE 80% OF EXPORTS ARE MACHINERY FOR



Processing & milling of grains and cereals



Industrial preparation of food or drink



Filtering or purifying water machinery

...AND TOP5 **EXPORT MARKETS ARE**



UZBEKISTAN



IRAQ



RUSSIA



ALGERIA



MOROCCO

Exports (M\$)

2008 2009 2010 2011 2012 2013 2014 2015 2016 2017 2018 2019 2020 2021 2022













TÜRKİYE'S HVAC EXPORT MARKET HAS REACHED USD 6.6 BILLION IN 2022



KEY FACTS



Strong industrial base - USD 3.2 billion in value - Europe's manufacturing base for panel radiator, boiler and AHU's



Strong local market -Europe's largest split AC market with 1.5M units and VRF market with 250K units



Strong local market - Europe's 4th largest with 1.3M boiler units



Demand driven by construction in residential market; efficiency regulations and development in technology in non-residential market



VRF market has grown 6 times with imports - opportunity for high-tech production



Access to international markets through Turkish construction companies - 44 contractors in **ENR250 list**











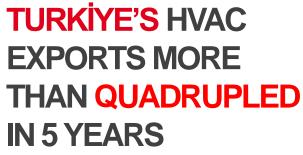


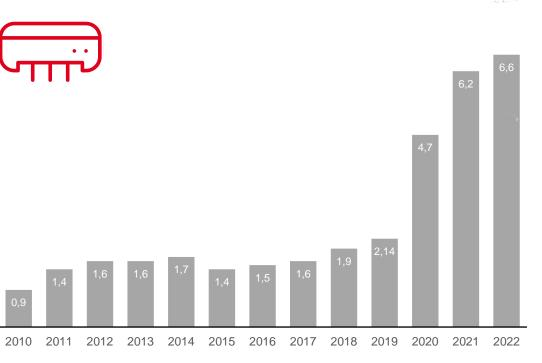


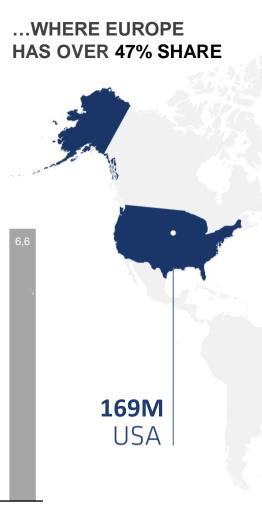


HVAC











657M

Germany

190M Poland

Iraq 116M Egypt **205M**

Romania

198M

USD

LIFTING & HANDLING EQUIPMENT

TÜRKİYE'S MARKET FOR LIFTING & HANDLING **EQUIPMENT HAS REACHED USD 2.9 BILLION IN 2022**



KEY FACTS



Strong industrial base - USD **2.2 billion** of production in 2022



Local and international players mostly based in Istanbul, Kocaeli, Bursa, Ankara, Konya, Kayseri and Izmir



Strong supplier base - expertise in automotive, machinery and electronics & control systems



3rd largest elevator market in the world with 40K new units - TK Elevator, Otis, Kone, Schindler, Hyundai present with some level of assembly operations



2nd largest escalator and moving walk market in the world with 2K new units per year



Opportunity for assembly and manufacturing of parts



Strong local market - demand driven by the growth in the industry and infrastructure & construction projects









LIFTING & HANDLING EQUIPMENT

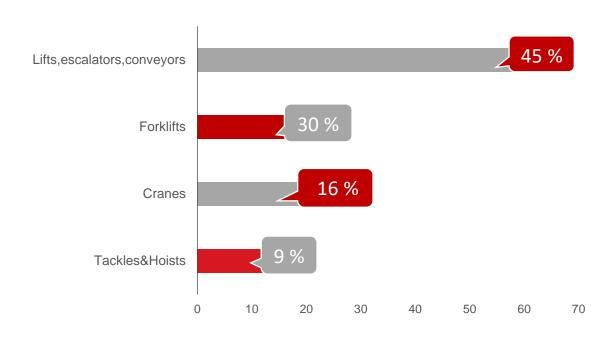


TÜRKİYE'S PRODUCTION OF LIFTING & HANDLING EQUIPMENT HAS ALMOST TRIPLED SINCE 2010

■ Production (M\$)

...AND EXPORTS HAVE REACHED USD 627 MILLION IN 2022

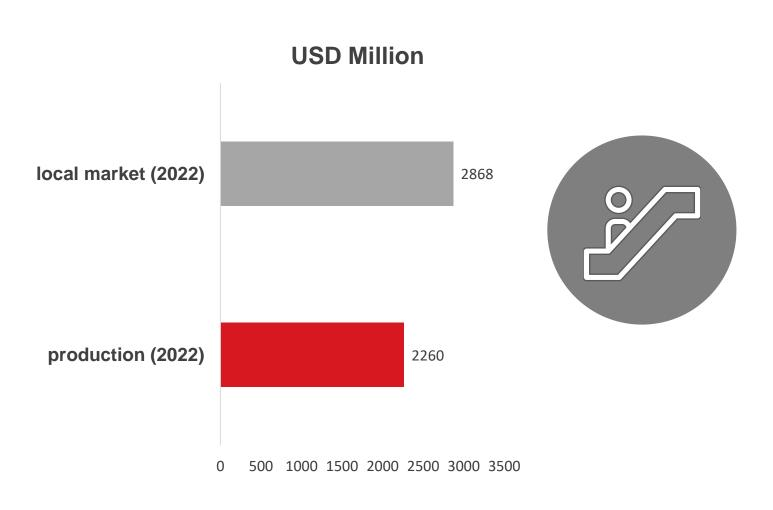
USD 1.2 BILLION IMPORT IN 2022 - ALMOST 70% FROM CHINA, GERMANY & ITALY



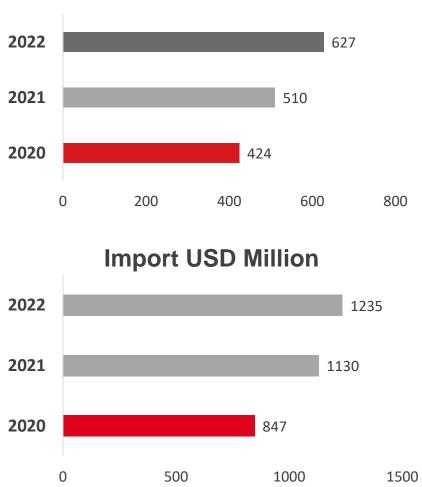
Source: MAKFED analysis 2022 values, press excerpts, Comtrade HS 8425, 8426, 8427, 8428

LIFTING & HANDLING EQUIPMENT





Export USD Million



METALWORKING & MACHINE TOOLING

TÜRKİYE'S METALWORKING & MACHINE TOOLING MARKET HAS REACHED TO USD 3.4 BILLION IN 2022 -11TH LARGEST IN THE WORLD



KEY FACTS



Strong industrial base - largest in Central and Eastern Europe with USD 2.1 billion of production in 2022



Strong in laser machine tools. forging & punching machine tools (including presses) -80% of the exports



Exports have reached USD 1.23 billion in 2022 - 20% growth in the last three years industry diversifying its export markets to Russia, Germany, USA, Poland, Italy, Iraq.



Almost 30% of the USD 2.6 billion import in 2022 is for machining centers, transfer machines and lathes.



Investment opportunity for CNC tools supplier base for CNC tools exist

DEMAND IS DRIVEN BY INDUSTRIES WHERE TÜRKİYE **HAS A STRONG PRESENCE**

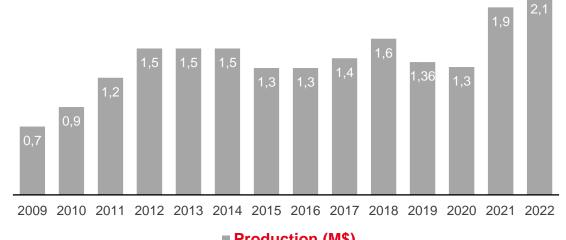








TÜRKİYE'S METALWORKING & MACHINETOOLING MANUFACTURING DOUBLED SINCE 2009



■ Production (M\$)

PUMPS & COMPRESSORS

TÜRKİYE'S MARKET FOR PUMPS & COMPRESSORS HAS EXCEEDED USD 3 BILLION IN 2022



KEY FACTS



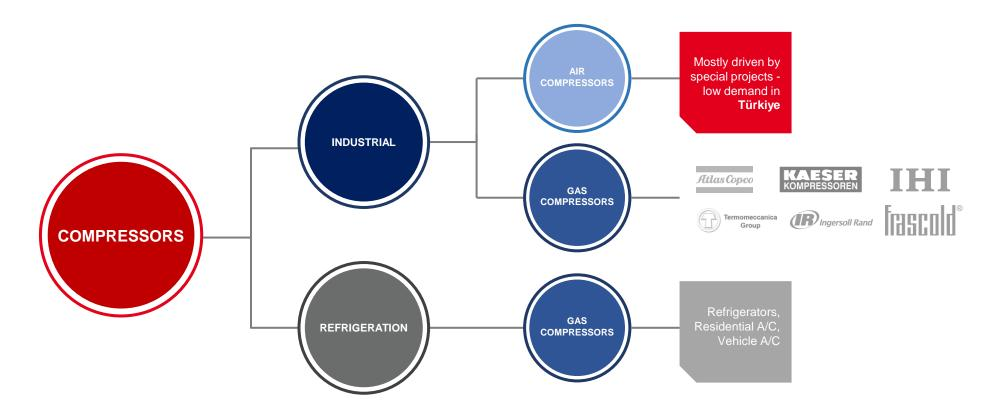
Industrial base - **USD 1.9 billion** of production in 2022; mostly based in Istanbul, Konya and Izmir



Majority of the companies are small-sized - over 9K employees in 500 companies



Strong local market - demand driven by the growth in the industries, municipal infrastructure investments, construction and agriculture



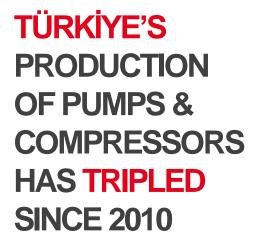
Source: MAKFED analysis 2020 values, press excerpts, Comtrade HS 8413, 8414

PUMPS & COMPRESSORS

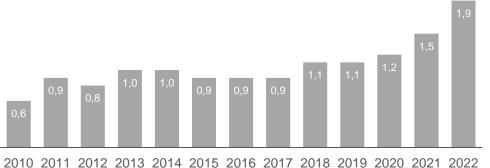
Türkiye's total imports stand at USD 2.6 billion, with Europe contributing approximately 38% to this import figure.

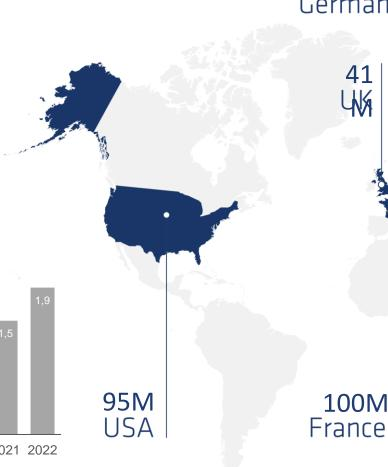
USD

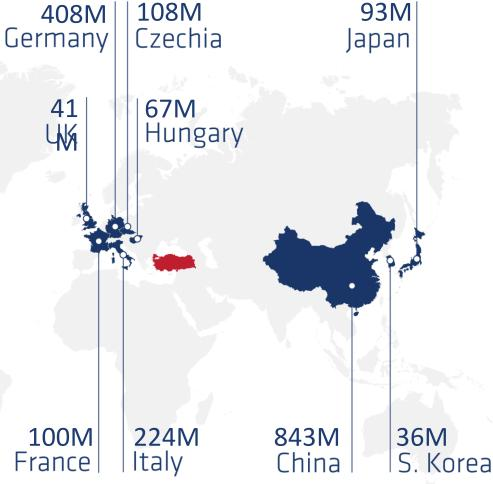




...AND EXPORTS HAVE REACHED \$1.6 BILLION WHERE EUROPE & USA HAVE A 50% SHARE







■ Production (M\$)

Source: MAKFED analysis 2022 values, press excerpts, Comtrade HS 8413, 8414

TEXTILE MACHINERY

In 2022, Türkiye's textile machinery market has achieved a value of USD 2.8 billion.



KEY FACTS



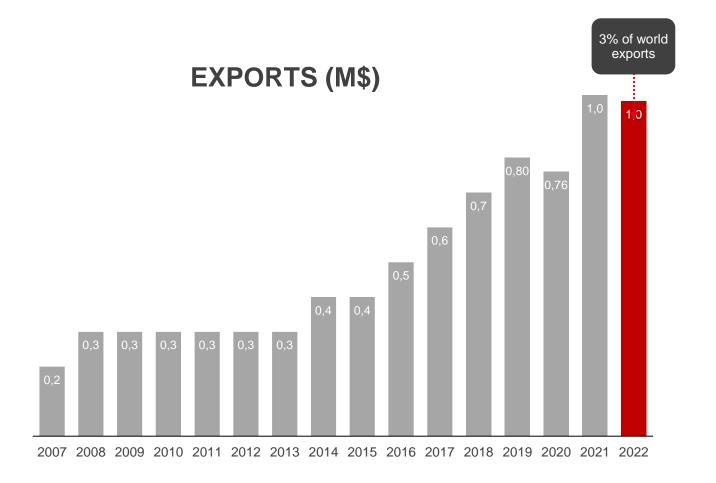
Strong industrial base especially in knitting and dyeing & finishing machines



Demand in Türkiye's textile machinery market is fueled by the thriving textile industry. Türkiye, ranking as the **8th** largest textile exporter, achieved a remarkable **USD 31 billion** in exports in 2022. Europe holds approximately 20% of this market share, while China accounts for around 30%.



In response to escalating cost pressures from Asian countries, Türkiye's textile industry is compelled to specialize, enhance added value, and modernize its machinery park, valued at **USD 25 billion**. Specialized segments such as technical textiles exemplify this strategic approach.



TEXTILE MACHINERY

TÜRKİYE'S TEXTILE MACHINERY EXPORTS TRIPLED IN 10 YEARS STILL LOW COMPARED TO \$2.4 BILION OF IMPORTS



TÜRKİYE'S **COMPETITIVENESS IN TEXTILE MACHINERY CATEGORIES**

WEAVING



81% of Türkiye's imports are from Belgium & Italy Türkiye is **the 3**rd importer country in the world.

DYEING & FINISHING



Türkiye is the 5th importer of dyeing and finishing machines in the world.

TECHNICAL TEXTILE



919 million USD export in 2022. **The top three** export countries are Uzbekistan, Bangladesh and Pakistan, respectively.

SPINNING



70% of Türkiye's imports are from China, Germany & India.

KNITTING



Türkiye is the 2nd importer of knitting machines in the world with its 385 million **USD** import.

SEWING



Turkish market dominated by China & Japan.



AGENDA

1 Executive Summary

2 Turkish Machinery Industry Outlook

3 Growth Drivers in Türkiye

4 Opportunities in Turkish Machinery Industry

5 Success Stories

SUCCESS STORIES

SUCCESS STORIES

MACHINERY GIANTS HAVE BEEN INVESTING IN TÜRKİYE FOR DECADES



B/S/H/

- The company's brand portfolio includes 12 well-known appliance brands like Bosch, Siemens, Gaggenau, Profilo and Neff as well as the ecosystem brand Home Connect and service brands like Kitchen Stories.
- 39 production sites in Europe, the USA, Latin America and Asia as well as BSH employed about 63,000 people worldwide...
- BSH achieved record sales of €15.9 billion in 2022.
- At 5.3 percent of total turnover, R&D spending in 2022 remained high - with a focus on digital technologies.
- BSH Türkiye produced 5.68 million products from Çerkezköy Factories in 2023. 56 % of the production is exported.
- BSH Türkiye is the first company that exports by rail to China from Türkive

- IHI Corporation Japanese corporation that produces ships, aircraft engines, turbochargers, industrial machines, power station boilers and suspension bridges
- Had a revenue of USD 10.2 billion in 2022 with 28.5K employees
- Completed projects in Türkiye include Golden Horn Bridge, Fatih Sultan Mehmet Bridge, Osman Gazi Bridge and several reinforcement projects
- Formed a JV with Dalgakıran Makine with an investment of USD 14.4 million to produce turbo compressors in Türkiye in 2018 (60 employees)
- Uses Türkiye as a base for exports to Europe, the Middle East, and other growing markets.



- Japanese multinational electronics and electrical equipment manufacturing company with a total revenue of USD 37.5 billion in 2022
- Operational in Türkiye since 2012 especially in air conditioning, elevators and escalators, factory automation systems, visual information systems and transportation systems as well as electrification
- In 2018, opened its first air-conditioner manufacturing plant for Europe in Türkiye with an investment of USD 80 million

SUCCESS STORIES

MACHINERY GIANTS HAVE BEEN INVESTING IN TÜRKİYE FOR DECADES





- Established in Germany in 1958, its products include plants and equipment for concrete production, truck mixers, plastering machines, concrete injectors and concrete pumps
- Acquired by Chinese competitor Sany Heavy Industries for USD 402 million in 2012
- Manufacturing concrete pumps and mechanical and hydraulic distributors at its Cerkezkoy plant since 2008







- Founded as Qingdao Refrigerator Co. in 1984, Haier developed its product range to include washing appliances, built-in and small domestic appliances. It achieved a revenue of 36 Billion USD in 2022.
- Manufacturing in Türkiye since 2007 at its Eskisehir plant
- Invested EUR 200 Million in the last 5 years for the launch of 3 new plants in Türkiye, anticipated to create employment opportunities for approximately 4000 individuals.
- Türkiye serves as the primary production and export hub for Haier in Europe. Türkiye's plants play a pivotal role in manufacturing ovens, hobs, built-in appliances, dishwashers, and dryers for Haier. Remarkably, Haier Türkiye exports more than 90% of its production.

Türk Traktör

- Turk Tractor was established in 1954. In 2008, the company merged with Italian company CNH Industrial.
- 2 production facilities in Ankara and Sakarya with 50,000-unit capacity.
- 2 R&D centres located in Istanbul and Ankara.
- As of 2022, Turk Tractor has reached 21 million TL sales revenue doubled in two vears.
- Over 16,000 unit export and 35,000 unit local sales in 2023.



Contact Fatih ÇELİK I fcelik@invest.gov.tr

invest.gov.tr



/InvestTurkey





